# WISER Lawns & Landscapes Workshops Lead to Water Savings

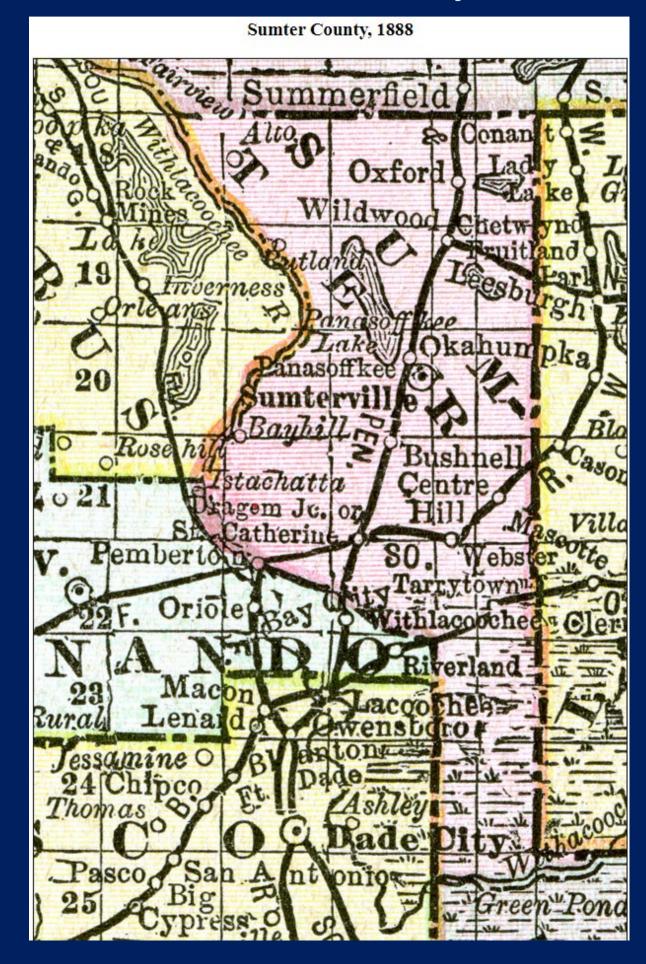




· Water Institute Symposium

Lisa Sanderson, Residential Horticulture Agent UF/IFAS Extension Sumter County

### Sumter County, FL

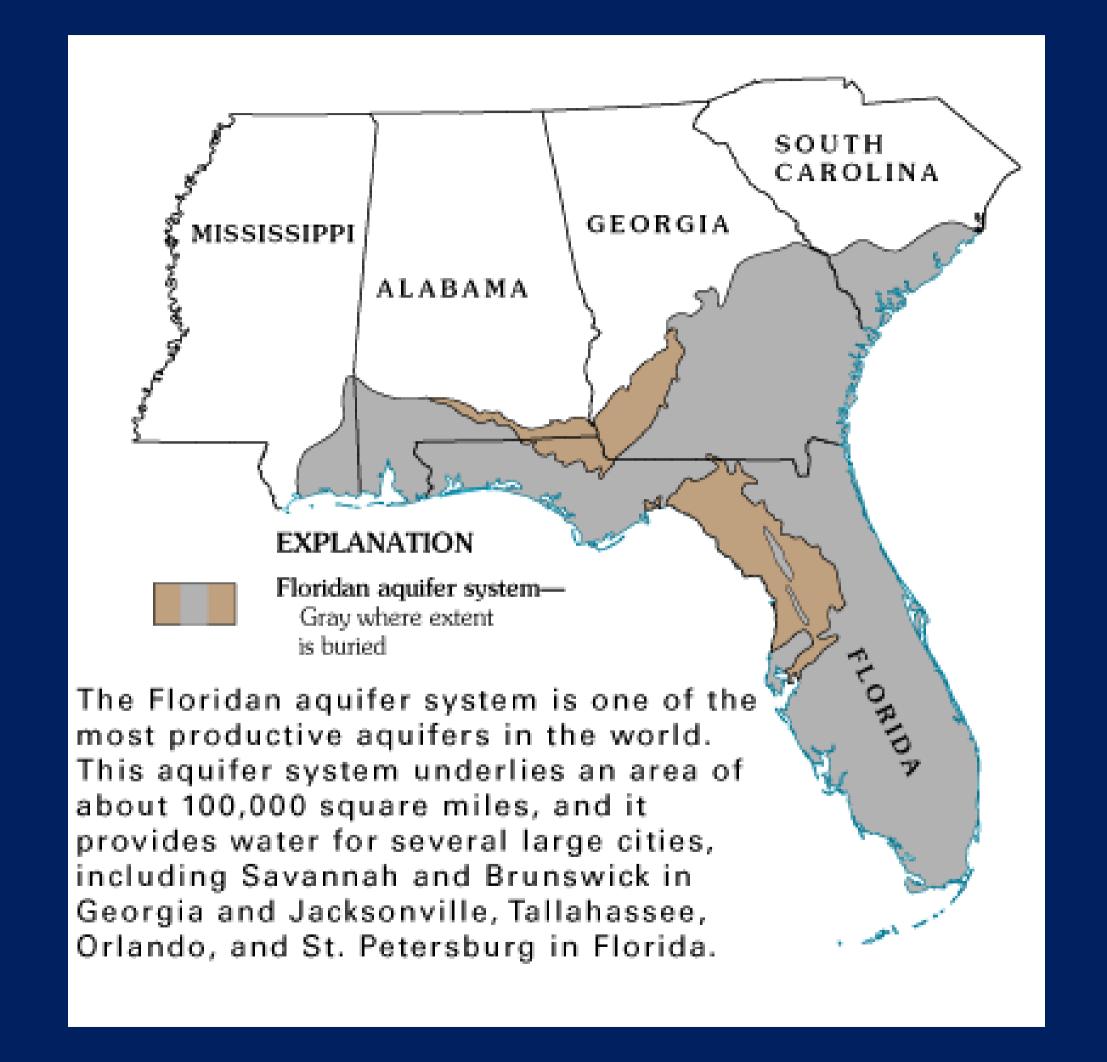




### The Villages, Florida



### The Floridan Aquifer





### Turn Off Irrigation and On As Needed



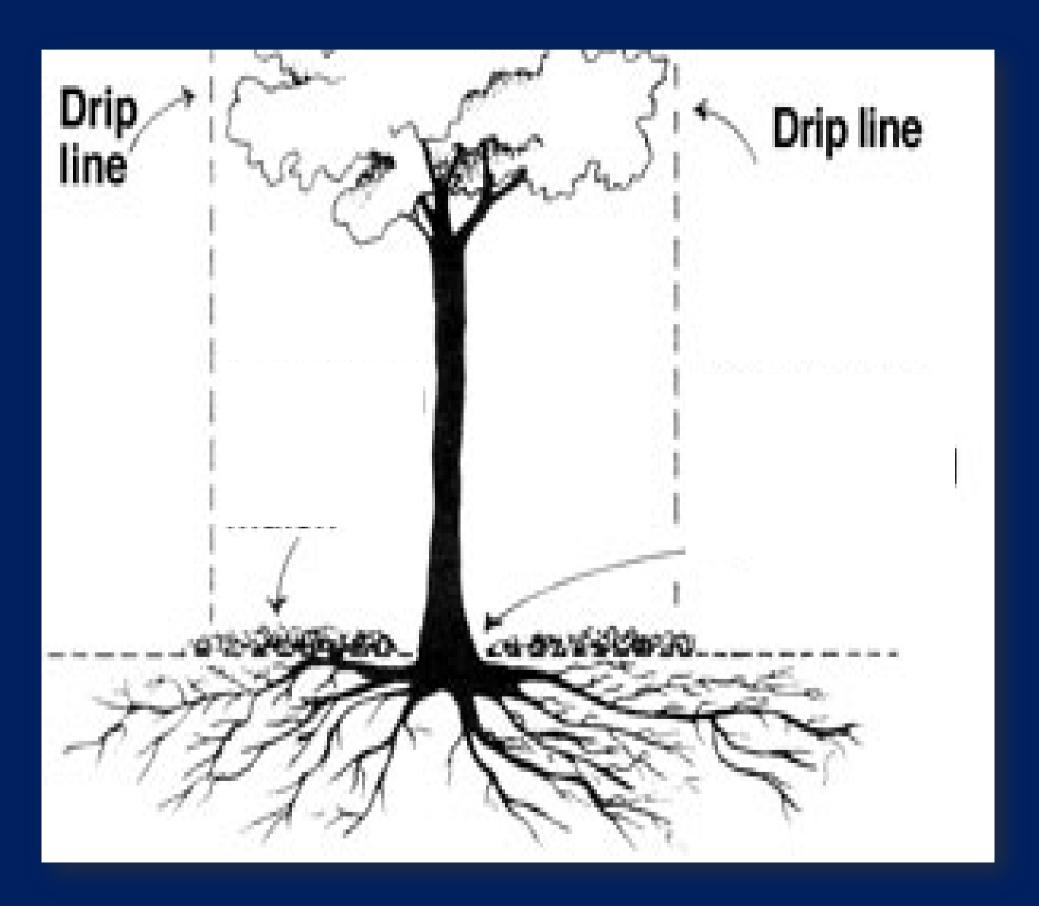












## WISER Lawns and Landscapes for New Residents

- 3<sup>rd</sup> Tuesday, Two Locations, every month, for years
- 2 hours of 9 Principles of Florida-Friendly LandscapingTM
- Offered to The Village residents
- Thursday same week WISER webinar
- Introduces New Residents to environmentally sound practice

### Selected Changes in Behavior

- 76% adjusted irrigation run times based on seasonal weather
- 71% checked for broken heads or leaks
- 31% reduced irrigating 3 days to 2 days per week (during the growing season)
- 76% set their irrigation on manual and irrigate as needed
- 67% water between 2 am and 7 am
- 60% minimize fertilizer use in the winter months
- 26% remove fertilizer from hardscapes



#### UF/IFAS Urban Water Conservation Impact Calculator



1. Please Select Unit Price for Water (\$/1000 gallons) in the Next Column (using drop-down menu)	Southwest \$3.45	2. Input Average Sq. Footage of Irrigated Landscape (do not change if unknown)	4,400
---	------------------	--	-------

Instructions: To use this spreadsheet for your program you need to do four things and Excel program will do rest automatically for you: 1) Select price per unit of water you want to use from the drop down list (#1), it can be a statewide average or a specific water management district you belong to; 2) Define the irrigated lawn/landscape sq. footage for your audiences, use your own sq. footage if you have data on average sq. footage of your audiences and update the cell with that number otherwise leave the value (average landscape for Florida residents) as it is in the cell if you do not know sq. footage of your audiences; 3) After updating the price of water and square footage, if applicable, move on to column with "No. of Participants Adopted the Behavior" (#3) and input the number of participants for each behavior; and 4) if converting turfgrass was a behavior, input the average percentage converted. A caution: Water-savings figures associated with the adoption of multiple behavior changes are unavailable. As a conservative estimate, we recommend calculating savings based on the single behavior change that results in the greatest water savings. Select the "Impact" tab below for your impact statement and helpful links.

											4. If converting
Average Water Savings (gal/1,000 sq. ft./yr) due to Adoption of a Behavior	3. Input the number of Participants Adopting each	Total Sq. Footage of all Participants' Irrigated Lawn/Landscape	Water Savings (gallons) for all	Total Annual Savings on Utility Bills (\$) for all	Water	Water Savings (gallons) per	Savings on Utility Bills (\$) per	Savings on Utility Bills	Annual Savings to	Water Supply for Other Properties (in numbers)	turfgrass area was one of your behaviors, input the average percentage of turfgrass converted to landscaped bed with
											micro irrigation \downarrow

### Water Savings

- 3.9 Million Gallons of Water
  - Could supply 45 households based on 88,000 gallons/year
  - A value of \$13,742
  - \$10,357 in water delivery cost based on \$2.60/1,000 gallons

### Thank you!

- Lisa Sanderson
- Residential Horticulture Agent
- UF/IFAS Extension Sumter County
- Isanderson@ufl.edu
- 352-569-6867

